

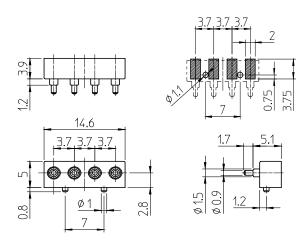
Right Angle Connector_4Pin_3.7mm Pitch_SMD Right Angle Series

Basic Specification

Part Number: S-J-4817R28-4-37-0000

Rated Current: 2A

Rated Voltage: AC/DC12V Contact Resistance: $50m\Omega$ MAX Operation Temp.: $-40^{\circ}\text{C} \sim +85^{\circ}\text{C}$ Cycle Durability: 20,000cycles



Electrical Characteristic

Rated Current: AC/DC 12V 2A

Contact Resistance : $50m\Omega$

Insulation Resistance : $100M\Omega MIN$

Dielectric Strength: 3mA (MAX) leakage

Mechanical Characteristics

Pin Force : $1.08N \pm 0.25N$

Pin Strength: 9.8N force on pin from any direction for 1min.
Pin Pulling Force: 4.9N force on a pin from axis direction for 1min.

Other Characteristic

Operational Durability: 20,000 cycles

Low Temp. Durability: Store in temp. $-40^{\circ}C \pm 3^{\circ}C$ for 96hours

then ,leaves in the ambient temperature. for 1hour.

High Temp. Durability: Store in temp. $+85^{\circ}C \pm 2^{\circ}C$ for 96hours

then ,leaves in the ambient temperature. for 1hour.

Humidity Durability: Store in temp. $+60^{\circ}C \pm 2^{\circ}C$ with humidity of

90~95% for 96hours, then leave in the ambient

temperature for 1hour.

Temp. Cycle Test: Cycle 5times (Table 1. shows test condition for

1cycle) Leave in the ambient temp. for 1hour.

Temp. And Humidity Cycle Test: Operate cycle test 10times.(Fig1)

Then leave in the ambient temp for 1hour.

The other issues are in conformity to JIS C60068-2-38.

Right Angle Connector_4Pin_3.7mm Pitch_SMD Right Angle Series

Other Characteristic

Anti-corrosion(Salt Water Spray):

The electrical performance shall be measured after continuous spray of salt water with 5 \pm 1% density and 35 \pm 2°C temperature for 48hours, cleaning with lukewarm water and dry, and leaving in ambient temperature for 1hours.

Vibration Test:

Connect each connector pin in series, conducting current of 0.1A.

After that, the vibration described below is added.

- * Amplitude 1.5mm
- * Sweeping cycle 10~55~10Hz/minute
- * Duration of test: 2hrs for each of X,Y,Z axis.

Shock Test:

Connect each connector pin in series, conducting current of 0.1A.

After that, the shock described below is added.

- * Accelerating rate: 490m/s²
- * Operating time of the test: 11ms
- * The number of operating times: 3shocks at X,Y,Z axis both In negative and positive direction.

Heat Resistance:

The electrical performance shall be measured in ambient temperature after soldering in accordance with the reflow profile Fig2.

Table 1. Temperature Cycle

| Step | Temperature(°C) | Time(minites) |
|------|-----------------|---------------|
| 1 | -40 ± 3 | 30 - 35 |
| 2 | 5 - 35 | 10 - 15 |
| 3 | 85 ± 2 | 30 - 35 |
| 4 | 5 - 35 | 10 - 15 |

Fig 1. Temp. and Humidity Cycle

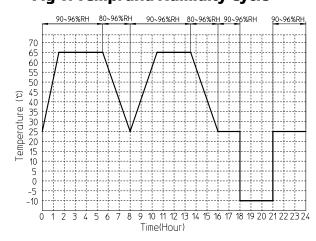
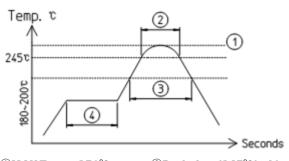


Fig 2. Reflow Profile



- **①MAX Temp: 250°**C
- \bigcirc Peak time (245 $^{\circ}$ C): 10sec MAX
- **3220°C time: 80sec MAX**
- $4190^{\circ}C \pm 10^{\circ}C$ time: 120sec ± 30 sec
- The specifications shown in this catalogue are subject to change without notice.
- Storage conditions: 35days max in room temperature