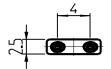
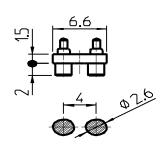
UDKOUJO SPRING LOADED CONNECTOR

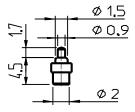
Pogo Pin Connectors_2Pin_4.0mm Pitch_SMD Vertical Series

Basic Specification

Part Number :	S-J-4517H-2-40-0000
Rated Current :	AC/DC 12V 2A
Contact Resistance:	50m Ω MAX
Operation Temp. :	- 40°C~+85° C
Cycle Durability:	20,000cycles







Electrical Characteristic

Rated Current: Contact Resistance : Insulation Resistance : **Dielectric Strength :**

Mechanical Characteristics

Pin Force : **Pin Strength :** Pin Pulling Force :

Other Characteristic

Operational Durability : Low Temp. Durability :

High Temp. Durability :

Humidity Durability :

Temp. Cycle Test :

Temp. And Humidity Cycle Test :

AC/DC 12V 2A 50mΩ **MAX 100M**Ω MIN 3mA (MAX) leakage

 $1.08N \pm 0.22N$ 9.8N force on pin from any direction for 1min. 4.9N force on a pin from axis direction for 1 min.

20,000cycles Store in temp. -40 $^{\circ}C \pm$ 3 $^{\circ}C$ for 96hours then ,leaves in the ambient temperature. for 1hour.

Store in temp. +85 $^{\circ}$ C ± 2 $^{\circ}$ C for 96 hours then ,leaves in the ambient temperature. for 1hour.

Store in temp. +60°C \pm 2°C with humidity of 90~95% for 96hours, then leave in the ambient temperature for 1hours.

Cycle 5times (Table1. shows test condition for 1cycle) Leave in the ambient temp. for 1hour.

Operate cycle test 10times.(Fig1) Then leave in the ambient temp for 1hour. The other issues are in conformity to JIS C60068-2-38.

UDKOUJO SPRING LOADED CONNECTOR

Pogo Pin Connectors_2Pin_4.0mm Pitch_SMD Vertical Series

The electrical performance shall be measured after continuous spray of salt water with 5 \pm 1% density and 35 \pm 2°C temperature for 48hours, cleaning with lukewarm water and dry, and leaving in ambient temperature for 1hours.
Connect each connector pin in series, conducting current of 0.1A.
After that , the vibration described below is added. * Amplitude 1.5mm
* Sweeping cycle 10~55~10Hz/minute
* Duration of test: 2hrs for each of X,Y,Z axis.
Connect each connector pin in series, conducting current of 0.1A.
After that , the shock described below is added. * Accelerating rate: 490m/s ²
* Operating time of the test: 11ms
* The number of operating times: 3shocks at X,Y,Z
axis both In negative and positive direction.
The electrical performance shall be measured in

The electrical performance shall be measured in ambient temperature after soldering in accordance with the reflow profile Fig 2.

Table 1. Temperature Cycle

Step	Temperature(°C)	Time(minites)
1	-40±3	30 - 35
2	5 - 35	10 - 15
3	85±2	30 - 35
4	5 - 35	10 - 15

Fig 1. Temp. and Humidity Cycle

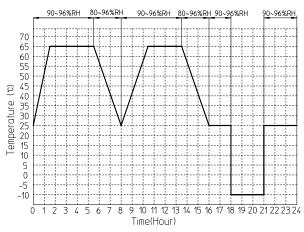
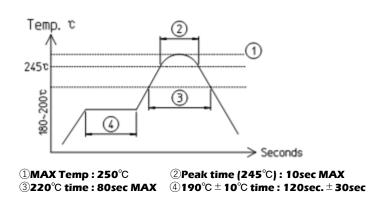


Fig 2. Reflow Profile



• The specifications shown in this catalogue are subject to change without notice.

Storage conditions: 35days max in room temperature